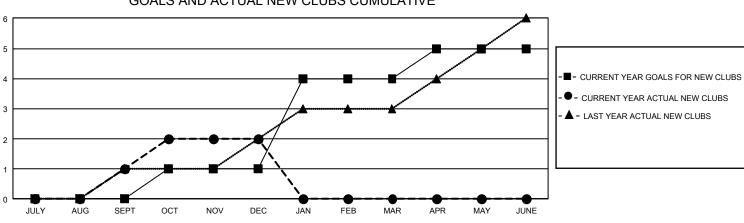


GAT MONTHLY MEMBERSHIP PROGRESS REPORT

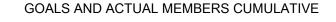
GMT Constitutional Area 4, Group E

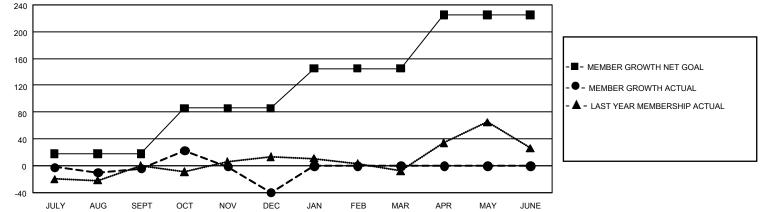
REPORT DOES NOT INCLUDE CLUBS IN UNDISTRICTED AREAS.

Clubs				Members			
RESULTS FOR 2023-2024				RESULTS FOR 2023-2024			
QUARTER	NEW CLUB GOAL	NEW CLUBS	DROPPED CLUBS	QUARTER	MBER GROWTH NET GOAL	MEMBER GROWTH ACTUAL	DROPPED MEMBERS ACTUAL (including transfers)
JULY/AUG/SEPT	r 0	1	0	JULY/AUG/SEPT	18	86	69
OCT/NOV/DEC	3	1	1	OCT/NOV/DEC	68	105	134
JAN/FEB/MAR	9	0	0	JAN/FEB/MAR	59	0	0
APR/MAY/JUNE	3	0	0	APR/MAY/JUNE	80	0	0









DROPPED CLUBS: 1		55 CLUBS OF 211 ADDED 1 OR MORE NEW MEMBERS	GENDER DISTRIBUTION		
			MALE	2,139 (48.82%)	
			FEMALE	2,240 (51.13%)	
DROPPED MEMBERS			NON BINARY	0 (0.00%)	
DECEASED 6			PREFER NOT TO ANSWER 2 (0.05%)		
CLUB CANCELLED	5		TOTAL FAMILY UNIT MEMBERS 553		
OTHER 192					
TOTAL	203	CUMULATIVE MEMBERSHIP DATA	FAMILY MEMBERS PAYING HALF DUES 37		